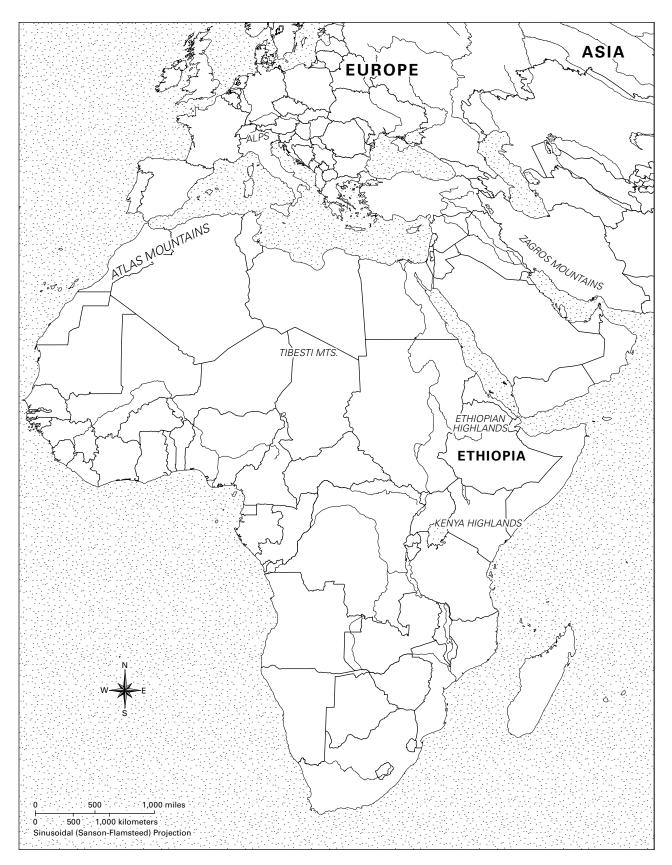
Africa and the Middle East



Geography Skills

Analyze the maps in "Setting the Stage" for Unit 1 in your book. Then answer the following questions and fill out the map as directed.

- 1. Locate the continent of Africa on the outline map. Label it. Which continent lies to the north of Africa? Which continent lies to the northeast of Africa?
- 2. Locate the Nile River and label it on your map. Into which body of water does the Nile River flow?
- 3. Locate the Nile River valley. Shade and label it on your map.
- 4. What is the Fertile Crescent?

Locate the Fertile Crescent on your map. Shade and label it. Which river(s) runs through the Fertile Crescent?

- 5. Label the body of water off the west coast of Africa. Also label the body of water off the north coast and east coast of Africa.
- 6. Check the map in the Unit 1 "Setting the Stage" in your book to find an early human fossil discovery that was made in the Great Rift Valley. On your outline map, use an *X* to mark the location of that discovery. Then label the Great Rift Valley.
- 7. Label the following features on your map: Sahara, Arabian Desert, Syrian Desert, Kalahari Desert, Namib Desert, Nubian Desert, Libyan Desert.
- 8. Most of the land of North Africa and the Middle East is desert. How did this affect the settlement of early people?

Critical Thinking

Answer the following questions in complete sentences.

9. Considering the geographical physical features, why do you think early humans migrated eastward to the Fertile Crescent, rather than north to Europe?

10. One region in the Middle East is called Mesopotamia. This name means "the land between the rivers." Where do you think this region lies?

11. The Fertile Crescent was made up mostly of grassy plains. While this area was good for farming, it lacked resources such as stone, wood, and metal. What hardships might these shortages have caused for the people who lived there?

12. Why did most early civilizations develop near a water supply?

Investigating the Past

How do social scientists interpret the past?

PREVIEW

In the space below, quickly sketch one object that you currently own and that you think someone might find 20,000 years from now.

Suppose that you are a social scientist living 20,000 years from now. You have just discovered the object above. What might the object tell you about the person who left it behind? Write your thoughts in a short paragraph below.

READING NOTES

Key Content Terms

As you complete the Reading Notes, use these terms in your answers.

archaeologist geographer prehistoric historian artifact ritual

1. Complete the matrix below to compare the three social scientists you learned about in Section 2.

Type of Social Scientist	What do they do?	What questions do they ask?	Symbol for their work

2. In a complete sentence, answer the following question: How are social scientists like detectives?

Section 3

1. List three things social scientists can learn from cave paintings.

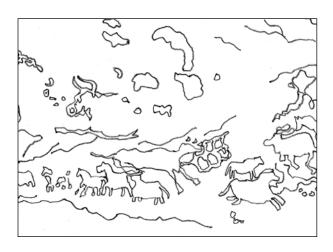
2. Sketch and label two artifacts that have been found in caves.

- 1. Label three details in the image that may offer clues about why the artist created this painting.
- 2. Write a hypothesis stating why you think the artist created this painting.

- 3. Read Section 4. Label any additional important items in the image.
- 4. Why do social scientists think this painting was created?

Section 5

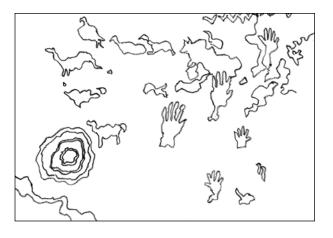
1. Label two details in the image that may offer clues about why the artist created this painting.



2. Write a hypothesis stating why you think the artist created this painting.

- 3. Read Section 5. Label any additional important items in the image.
- 4. Why do social scientists think this painting was created?

1. Label three details in the image that may offer clues about why the artist created this painting.

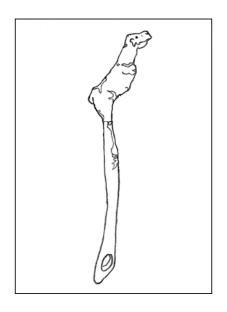


2. Write a hypothesis stating why you think the artist created this painting.

- 3. Read Section 6. Label any additional important items in the image.
- 4. Why do social scientists think this painting was created?

Section 7

1. Label two details in the image that may offer clues about why the artist created this tool.



2. Write a hypothesis stating why you think the artist created this tool.

- 3. Read Section 7. Label any additional important items in the image.
- 4. Why do social scientists think this tool was created?

- 1. Label two details in the image that may offer clues about why the artist created these sculptures.
- 2. Write a hypothesis stating why you think the artist created these sculptures.

- 3. Read Section 8. Label any additional important items in the image.
- 4. Why do social scientists think these sculptures were created?

Section 9

- 1. Label three details in the image that may offer clues about why the artist created these tools.
- 2. Write a hypothesis stating what you think the artist did with these tools.

- 3. Read Section 9. Label any additional important items in the image
- 4. What do social scientists think these tools were used for?

PROCESSING

Suppose that you are a social scientist. During a trip to Africa, you discover a rock painting created by prehistoric humans. You must record your findings so that social scientists can continue to improve our understanding of prehistoric humans. Use your "detective" skills to complete all parts of this report.

666666666666666666666666666666666666666
Archaeologist Discovery Report
Name of Social Scientist:
Date of Discovery:
Location of Discovery: Pahi, Tanzania
What colors, shapes, and materials are used in this artwork?
What emotion does this artwork communicate to you?
From your study of the artwork, what hypothesis can you make about prehistoric humans?
Label details in the image that support your hypothesis. Explain how these details support your hypothesis.
From your study of the artwork, what questions do you have about prehistoric humans?